



NORTHWESTERN QUEENS AUGUST 2023 COMPLETE MARKET METRICS

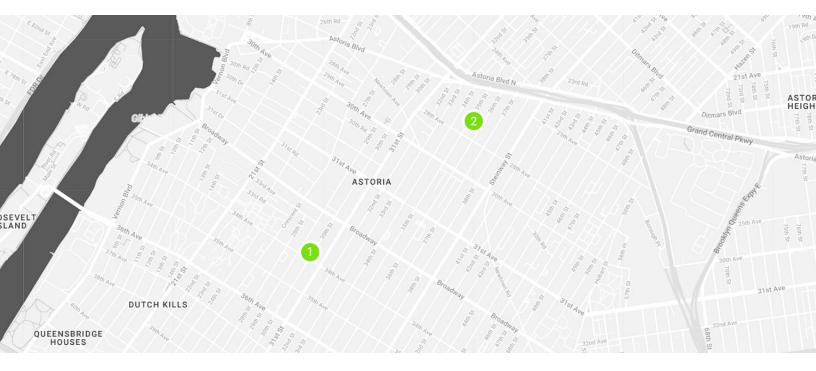
TRANSACTIONS SOLD

\$4.15M

\$ VOLUME SOLD

UNITS SOLD

BUILDABLE SF SOLD



	ADDRESS	PRICE	NEIGHBORHOOD	ASSELTYPE	UNIIS
1	32-82 30th Street	\$2,750,000	Long Island City	Multi-Family	8
2	25-69 35th Street	\$1,400,000	South Astoria	Multi-Family	6





NORTHWESTERN QUEENS

AUGUST 2023 MARKET ANALYSIS

Transactions between \$1,000,000 - \$50,000,000 from AUGUST 1, 2023 - AUGUST 31, 2023

Zip Codes: 11102, 11103, 11105, 11106, 11369, 11370, 11372 Neighborhoods: Long Island City, South Astoria

MONTH OVER MONTH

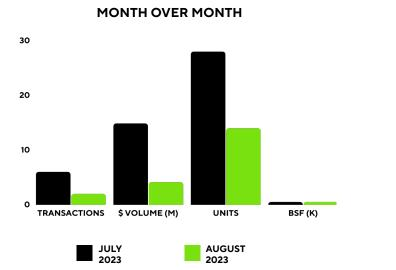
COMPARED TO JULY 2023

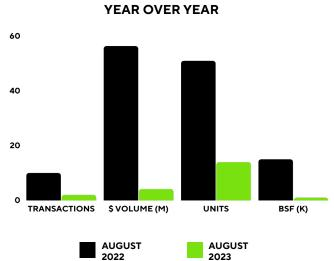
% of CHANGE	-67% MoM	-72% MoM	-50% MoM	0% MoM
AUGUST 2023	2	\$4,150,000	14	0
JULY 2023	6	\$14,865,000	28	0
	# OF TRANSACTIONS	DOLLAR VOLUME	# OF UNITS	BSF SOLD

YEAR OVER YEAR

COMPARED TO AUGUST 2022

% of CHANGE	_ -80% Y₀Y	_ -93% YoY	⅃ -73% YoY	⅃ -100% YoY
AUGUST 2023	2	\$4,150,000	14	0
AUGUST 2022	10	\$56,410,000	51	157,154
	# OF TRANSACTIONS	DOLLAR VOLUME	# OF UNITS	BSF SOLD





Contact the Northwestern Queens Team For More Information



NORTHWESTERN QUEENS AUGUST 2023 REPORT

THE NORTHWEST QUEENS TEAM

DEREK BESTREICH

718.360.8802 derek@iprg.com

DONAL FLAHERTY

718.360.8823 donal@iprg.com LUKE SPROVIERO

718.360.8803 luke@iprg.com

TOM REYNOLDS

718.360.8817 tom@iprg.com STEVE REYNOLDS

718.360.8807 steve@iprg.com

