



## **NORTH BROOKLYN**

**Q2 MULTIFAMILY METRICS** 

\$37.40M


**79** 

TRANSACTIONS SOLD

**\$ VOLUME** SOLD

**UNITS SOLD** 









**530 GRAHAM AVE** 

ADDRESS	PRICE	NEIGHBORHOOD	UNITS
55 Eckford Street	\$7,000,000	Greenpoint	26
530 Graham Avenue	\$1,750,000	Greenpoint	6
347 Lorimer Street	\$15,000,000	Williamsburg	18
174 Meserole Street	\$5,470,000	Williamsburg	5
96 Eckford Street	\$2,660,000	Greenpoint	6
68 Sutton Street	\$1,075,000	Greenpoint	6
78 Jackson Street	\$3,046,613	Williamsburg	8
233 Hewes Street	\$1,400,000	Williamsburg	4

**Neighborhoods:** Greenpoint, Williamsburg

## **NORTH BROOKLYN**

**Q2 MIXED-USE METRICS** 

16

\$91.54M

125


TRANSACTIONS SOLD

**\$ VOLUME** SOLD

**UNITS** SOLD









ADDRESS	PRICE	NEIGHBORHOOD	UNITS
141 Ross Street	\$14,577,000	141 Ross Street	25
147 Wythe Avenue	\$5,400,000	147 Wythe Avenue	2
129 Graham Avenue	\$5,000,000	129 Graham Avenue	11
499 Grand Street	\$3,800,000	499 Grand Street	5
489 Grand Street	\$3,000,000	489 Grand Street	2
471 Grand Street	\$2,535,000	471 Grand Street	3
666 Grand Street	\$2,200,000	666 Grand Street	7
877 Grand Street	\$1,400,000	877 Grand Street	2
144 West Street	\$9,300,000	144 West Street	24
983 Manhattan Avenue	\$3,650,000	983 Manhattan Avenue	4
715 Manhattan Avenue	\$3,475,000	715 Manhattan Avenue	3
144 Nassau Avenue	\$2,200,000	144 Nassau Avenue	4
367 Graham Avenue	\$1,730,000	367 Graham Avenue	2
99 Commercial Street	\$27,500,000	99 Commercial Street	22
269 Eckford Street	\$3,775,000	269 Eckford Street	3
1139-1141 Manhattan Avenue	\$2,000,000	1139-1141 Manhattan Avenue	6

Mixed-Use Transactions between \$1,000,000 - \$50,000,000 from APRIL 1, 2024 - JUNE 30, 2024

**Zip Codes:** 11206, 11211, 11222, 11249 **Neighborhoods:** Greenpoint, Williamsburg



# NORTH BROOKLYN Q2 DEVELOPMENT SITE METRICS

5

\$21.03M


62,998

TRANSACTIONS SOLD

**\$ VOLUME** SOLD

**BUILDABLE SF SOLD** 









ADDRESS	PRICE	NEIGHBORHOOD	BUILDABLE SF
1 6-8 Havemeyer Street	\$3,832,627	Williamsburg	10,098
77 Skillman Avenue	\$2,000,000	Williamsburg	5,000
3 20-30 Anthony Street & 509 Vandervoort Avenue	\$9,600,000	Greenpoint	30,000
488 Broadway	\$4,250,000	Williamsburg	12,400
5 96 Moore Street	\$1,350,000	Williamsburg	5,500

\*Development Site / Buildable Square Footage

### **Q2 2024 COMPLETE MARKET METRICS**

29

TRANSACTIONS SOLD +4% YoY

\$149.97M

\$ VOLUME SOLD +14% YoY

204

UNITS SOLD +19% YoY

62,998

BUILDABLE SF SOLD

-32% YoY

## PRICE ANALYSIS BY TERRITORY

#### **WILLIAMSBURG**

	MULTIFAMILY	MIXED-USE	DEVELOPMENT
\$/SF	<b>\$693</b> -12% YoY	<b>\$938</b> +17% YoY	<b>\$342</b> -12% YoY
\$/UNIT	\$521,387 -25% YoY	<b>\$527,978</b> -35% YoY	

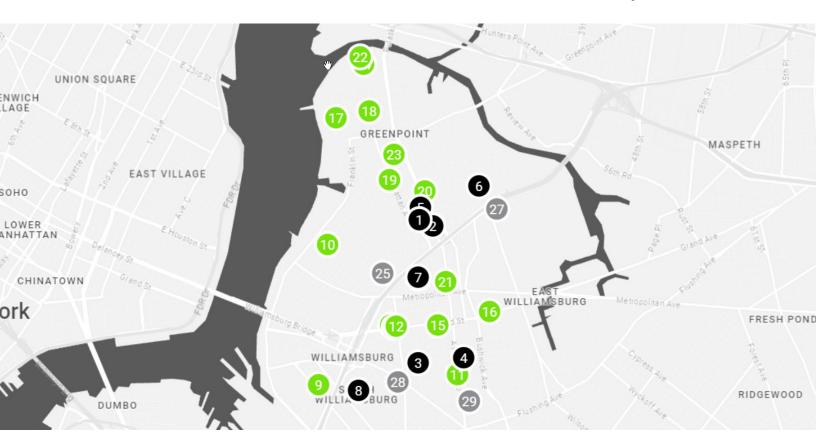
#### **GREENPOINT**

	MULTIFAMILY	MIXED-USE	DEVELOPMENT
\$/SF	<b>\$406</b> -24% YoY	\$520 -16% YoY	<b>\$320</b> -31% YoY
\$/UNIT	<b>\$295,849</b> -38% YoY	<b>\$545,833</b> -15% YoY	



## NORTH BROOKLYN

Q2 2024 MARKET MAP



#### **MULTIFAMILY**

- 55 Eckford Street
- 530 Graham Avenue
- 347 Lorimer Street
- 174 Meserole Street
- 0 96 Eckford Street
- 68 Sutton Street
- 78 Jackson Street
- 233 Hewes Street

#### **MIXED USE**

- 141 Ross Street
- 147 Wythe Avenue
- 129 Graham Avenue
- 499 Grand Street
- 489 Grand Street
- 471 Grand Street
- 666 Grand Street
- 877 Grand Street
- 144 West Street
- 983 Manhattan Avenue
- 715 Manhattan Avenue
- 144 Nassau Avenue
- 367 Graham Avenue
- 99 Commercial Street
- 269 Eckford Street
- 1139-1141 Manhattan Avenue

#### **DEVELOPMENT SITES**

- 6-8 Havemeyer Street
- 77 Skillman Avenue
- 20-30 Anthony Street
- 488 Broadway
- 96 Moore Street





#### CONTACT THE NORTH BROOKLYN TEAM FOR MORE INFORMATION

#### DEREK BESTREICH

718.360.8802 derek@iprg.com

## COREY HAYNES

718.360.1942 chaynes@iprg.com

#### LUKE SPROVIERO

718.360.8803 luke@iprg.com

#### THOMAS VENTURA

718.360.2767 tventura@iprg.com

## DONAL FLAHERTY

718.360.8823 donal@iprg.com

### SAL

**MONTEVERDE** 718.360.5933

smonteverde@iprg.com

1K+

\$4B+

**POWERFUL TEAM** 

**PROPERTIES SOLD** 

**TOTAL SALES**